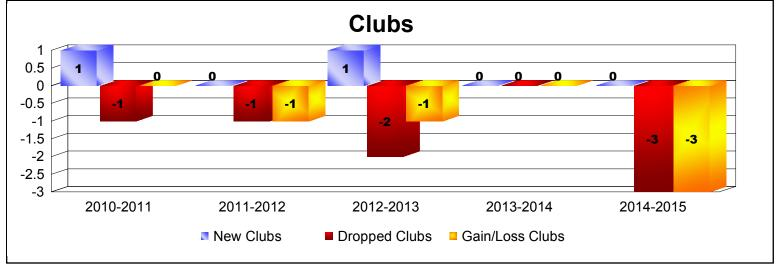
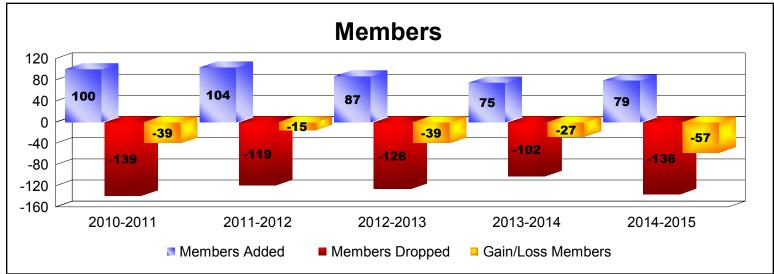
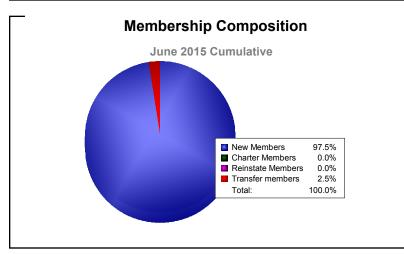
District 107 B

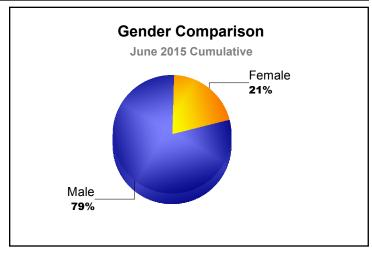
As of June 2015 Cumulative

Year	New Clubs	Dropped Clubs	Gain/ Loss Clubs	New Members	Charter Members	Reinstate Members	Transfer Members	Total Member Added	Total Members Dropped	Gain/ Loss Members
2010-2011	1	-1	0	73	20	1	6	100	-139	-39
2011-2012	0	-1	-1	96	1	1	6	104	-119	-15
2012-2013	1	-2	-1	52	26	1	8	87	-126	-39
2013-2014	0	0	0	68	0	1	6	75	-102	-27
2014-2015	0	-3	-3	77	0	0	2	79	-136	-57
Average	0	-1	-1	73	9	1	6	89	-124	-35









MBR0065 Page 1 of 1 7/23/2015 9:08:43AM